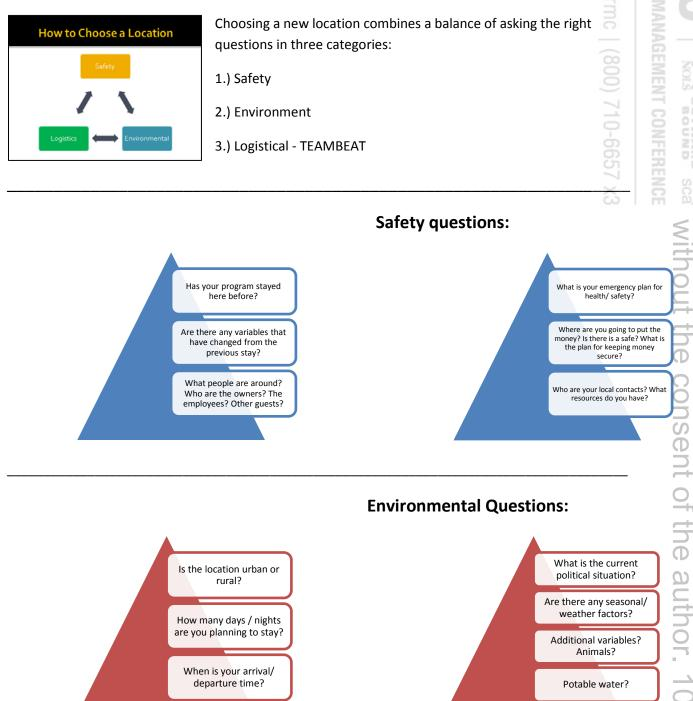
Shades of Gray: The Complications of Managing Incident Overseas

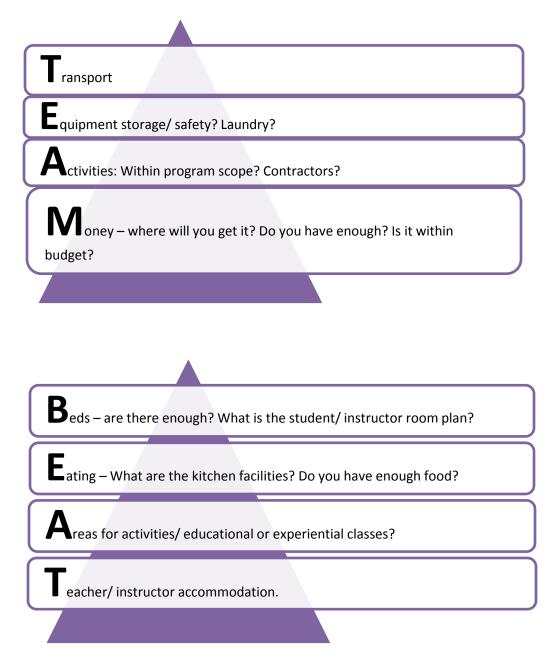
Effectively Pre-Plan for New Locations & Destinations in International Settings.



ົດ document may not be reproduced

Logistical Checklist: TEAMBEAT

• Tools for assessing potential new locations and potential activities in international settings

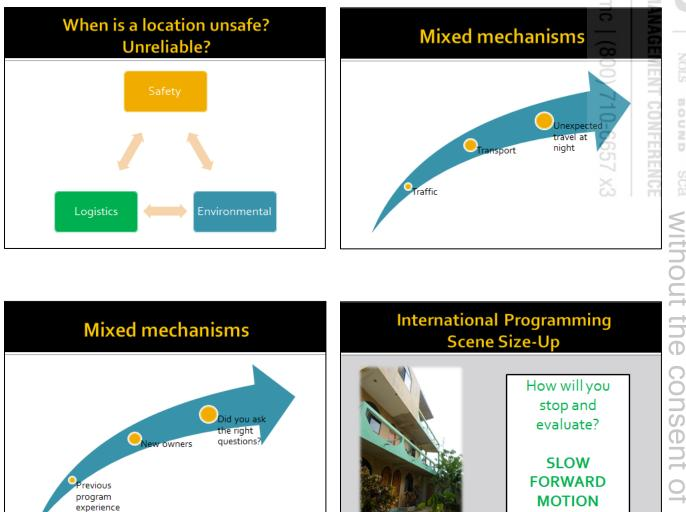


BOUND

When is a location unreliable?

with site

Tools for assessing potential new locations and potential activities in international settings



BOUND his document may not be reproduced hout the consent of the author. 10/12

WILDERNESS RISK

Scenarios to Incorporate for Staff/ Instructor

Orientation and Training in International Programming

Techniques to assess variables and risks involved in expanding to include international programing.

Take Action!

Create staff training scenarios for the following incident categories:

- a. cultural
- b. security
- c. emotional trauma
- d. medical

Effective scenarios should include:

- 1.) Detailed location: including, environmental factors; weather; geography, and time of day.
- 2.) Resources: technology; transport; people.
 - a. local contacts (contractors, communities)
 - b. regional contacts (embassy, logistical coordinators)
 - c. US-based contacts (head office, US-based medical support, emergency infrastructure)
- 3.) Medical facilities: Local, regional, capitol know the appropriate place to evacuate!
- 4.) Cultural considerations: language, customs, currency, holidays, traditions.
- 5.) Severity: The seriousness of an injury, grievance or near-miss in the field.
- 6.) Complicating factors: Instructor time-off, budget constraints, student attitudes...

What you need to do now:

1.) Email your scenarios to info@travelingschool.com by TAX DAY April 15, 2013.

2.) We will compile these into a "Scenario Handbook" and distribute them back to you.

3.) If you submit one scenario – we will happily send you the whole assortment for your next staff training!